CITY










21.5″x29.5″ Polygon in Chelsea Black





24"x24" Field Tile in Riverside Steel 12"x24" Field Tile in Riverside Steel

24"x24" Field Tile in Tribeca Taupe





Polygon Mosaic in Cool Mix: Riverside Steel | Gramercy Gray | Chelsea Black 12″x24″ Field Tile in Gramercy Gray

AVAILABLE IN:

10mm Field Tile

24"x24"	Matte Finish Rectified Edge
12"×24"	Matte Finish Rectified Edge
3.75″x12″	Matte Finish Rectified Edge

10mm Mosaics + Special Shapes

2"x2"	Mosaic Matte Finish Rectified Edge
21.5"x29.5"	Polygon Matte Finish Waterjet Cut Edge
12"x12" Sheet	Polygon Mosaic Matte Finish Waterjet Cut Edge

10mm Trim Pieces

3"x24" Bullnose Matte Finish



- All sizes are nominal

MADE TO ORDER FIELD TILES AND MOSAICS:

This represents a small portion of the mosaic patterns we offer. We can cut any field tile to create a custom mosaic or field tile size as specified.

FIELD	TILES	CUBES		BASKETWEAVE	
Any 24" field tile can be cut down to		2" 4"		1 ³ /8"x3" 2"x4"	
	a smaller size in any length and width combination with a 1″ minimum.	BRICKS		DIAMONDS	
			1"x2" 1"x3" 1 ³ /8"x3" 2"x4"		2"
FIELD S	HAPES*	CHEVRONS		HERRINGBONE	
Half Hexagon	6.7" Base		2"x12"		1 "x2" 2 "x4"
Diamond	4"			*	⁵ / ₈ "×4"
		OCTAGONS		HEXAGONS	
	6"		2"		417.0
Chevron	2"x12" 6"x24"		z w/ 0.6" Squares		1 ¹ / ₈ " 2"
TRAPEZOID W/ DOT		SQUARES		RECTANGLES	
	4"x2 ¹ /2" w/ ⁵ /8" Dot		1"x1" 2"x2" 1 ³ / ₈ "x1 ³ / ₈ " 3"x3"		1"x2" 1"x4"



Malibu White



Brentwood Beige



Tribeca Taupe

*Other sizes available upon request



Chelsea Black



Gramercy Gray




Riverside Steel



2X2 MOSAIC

Malibu White



21.5"X29.5" POLYGON



Brentwood Beige



Tribeca Taupe

POLYGON MOSAIC



Warm Mix Malibu White Brentwood Beige Tribeca Taupe

Features		Value		
Thickness		10mm		
Water Absorption		≤ 0.5%		
DCOF AcuTest		Pass		
Glaze Hardness		7 mohs		
Breaking Strength		≥500 lbf		
Recycled Material		≥40%		
CEEINCLAED CEEINCLAED Tomaria	This product is GREENGUARD [®] certified and will contribute to USGBC registered LEED projects. It will also contribute to the ANSI approved NAHB Green Building Standard ICC 70.			
	This product has a permanent Microban treatment on the surface to reduce the growth of mold, mildew, and bacteria. The antimicrobial technologies from Microban do not need to be reapplied or activated and are registered with the Environmental Protection Agency (EPA) in			

According to ANSI and MIA standards, depending on the type and size of tile, it is recommended to have at least a 1/8" wide grout joint for floor tiles in order to be able to fill the grout joint full and never less than 1/16" wide. Please refer to TCNA guidelines for more on grout recommendations.

Riverside Steel

Malibu White

- **Brentwood Beige**
- Tribeca Taupe





Riverside Steel

Gramercy Gray



Chelsea Black




Cool Mix **Riverside Steel** Gramercy Gray Chelsea Black

Product Info:

Color Body Porcelain Tile •

GENROSE

- Matte Finish •
- 10mm Thickness
- Rectified Edge • •
 - PEI Rating = 2 Chelsea Black
 - 3 Gramercy Gray
 - 4 Tribeca Taupe | Riverside Steel | Malibu White
 - 5 Brentwood Beige
- Frost Resistance = Yes
- V2 Slight Shading Variation





reapplied or activated and are registered with the Environmental Protection Agency (EPA) in the US and comply with the standards of the Biocidal Products Regulation (BPR) in Europe.



www.genrose.com



www.genrose.com